







Job or Customer:	
Engineer:	
Contractor:	
Submitted by:	
Approved by:	Date
Order No:	Date
Specification:	Date

< STANDARDS >



ASTM F1412 ASTM D 4101 ASTM D 635

ADDITIONAL CORROSIVE WASTE PRODUCTS

FLOWAY[™]

ENFIELD"

PLENUMLINE

LABLINE®

Encose™

NEUTRATANK®

Neutralization of waste is necessary to protect the environment as well as attached piping systems. Ideally suited for this application, polypropylene and polyethylene tanks are a lightweight, durable and cost effective means of neutralizing this waste.

Depending upon the effluent content, high density polyethylene tanks may be used at temperatures up to $140\,^{\circ}$ F. Polypropylene tanks may be used at temperatures up to $212\,^{\circ}$ F. To complete the neutralization system, equipment can be supplied that will monitor Neutrasystem 2 the waste exiting the tanks to ensure equipment is performing as intended, and alert personnel if there are system problems, such as improper neutralization or flow problems.

tank availability

	Cylindrical			Rectangula	r
Sizes (go	al.) Polyethylene	Polypropylene	Sizes (gal.)	Polyethylene	Polyprop
5	X		2	Х	
7		X	5	Х	
15	X	X	15	Х	Х
30	X	X	30	Х	Х
55	X	X	55	X	Х
100	X	X	115	X	Х
150	X	X	150	X	
200	Х	X	215	Х	
275	Х	X	265	X	
360	Х	X	400	Х	
500	Х	X	540	Х	
700	X		670	X	
1000	X				
1250	X				
2000	X				

NOTE: Both polyethylene and polypropylene tanks can be fiberglass wrapped



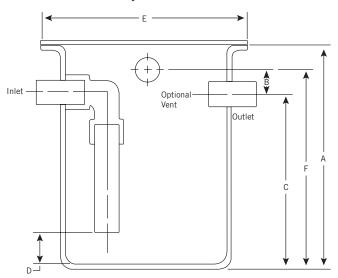
pylene



MATERIAL

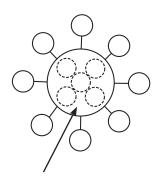
Tank Specifications

Cylindrical Tanks



Mark desired location of connections by inserting an "I" for inlet, "O" for outlet and "V" for vent in the diagram.

Also indicate an "X" at the approximate location of threaded cover (if applicable).



Threaded cover location, if applicable. Cover is centered on 100 gallon and smaller tanks

								Extension H	leight (in)	Specify	Specify
Gal.	Dia. (in)	A (in)	B (in)	C (in)	D (in)	E (in)	F (in)	Non- adjustable Extension	Variable Extension	Inlet/ Outlet size (in)	Vent size (in)
*5	11	14	2	10.5	2	15.5	12	6 to 9	6 to 36		
**7	11	21	2	16	2	12	18	6 to 9	6 to 36		
15	18	15	2	10	2	21.5	12	6 to 14	6 to 36		
30	18	29	2	22	3	23	24	6 to 24	6 to 36		
55	22	36	2	27	3	24.25	29	6 to 31	6 to 36		
100	28	42	2	36	4	32	38	6 to 35	6 to 36		
150	31	48	2	38	6	36.5	40	6 to 43	6 to 36		
200	36	48	2	38	6	40.5	40	6 to 43	6 to 36		
275	42	48	2	38	6	47	40	6 to 42	6 to 36		
360	48	48	2	38	6	51	40	6 to 42			
500	52	60	2	52	6	56	54	6 to 54			
*700	55	70	2	60	6	60	62	6 to 62			
*1000	66	72	2	62	6	72	64	6 to 64			
*1250	69	84	2	72	8	76	74	6 to 78			
*2000	84	84	2	72	8	91	74	6 to 78			

^{*} Available only in HDPE ** Available only in PP

NOTE: Custom sized tanks available upon request. Please contact IPEX for details.

NOTE: For vehicular traffic applications, IPEX strongly recommends that tanks are installed below grade with access to the tank vault via DOT approved manhole covers.

TANK SPECIFICATIONS

MAILMAL
Polypropylene w/no re-inforcement
Polyethylene w/no re-inforcement
Polypropylene

□ Polyethylene w/FRP Wrap (15 gal. & >)

w/FRP Wrap (15 gal. & >)

TANK COVERS

NON-LOAD BEARING

Standard Bolted Domed
(not available in PP)

☐ HD Bolted Flat

LOAD BEARING

1/8" Smooth Finish Carbon Stee
Pedestrain Traffic Cover
1//// 0: 15::10 1

□ 1/4" Diamond Finish Carbon Steel Pedestrain Traffic Cover

EXTENSION OPTIONS

	Non-Ad	justable	Extens	sion™
--	--------	----------	--------	-------

TANK EXTENSION

Extension Height"
(measured from top of standard tank

ACCESS PORTS

Ш	8" Threaded Access Port
	16" Threaded Access Port

☐ 22" Threaded Access Port

PIPE CONNECTIONS

	inlet/(Jutle ¹	t/ven
Plain End			
Female Thd			
Male Thd			
Flanged			

ACCESSORIES

	Inlet Flow Distributor
	High/Low Level Alarm
	☐ Top Mount
_	☐ Side Mount
П	l :

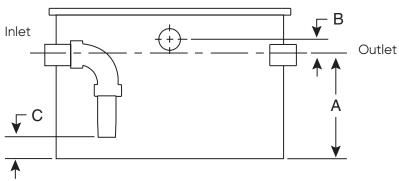
_	Limestone Chips,
	Qty of bags

[□] Variable Extension™

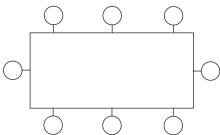


Tank Specifications

Rectangular Tanks



Mark desired location of connections by inserting an "I" for inlet, "O" for outlet and "V" for vent in the diagram. Also indicate an "X" at the approximate location of threaded cover (if applicable).



Gal.	L x W x H (in)	A (in)	B (in)	C (in)	Extension Height (in) Non-Adjustable	Specify Inlet/ Outlet size (in)	Specify Vent size (in)
*2	8 x 8 x 8	5	1.5	2	n/a	1-1/2	
*5	10 x 16 x 8	5	1.5	2	4		
15	12 x 24 x 12	7	2	4	6 to 8		
30	12 x 24 x 24	18	2	4	6 to 20		
55	24 x 30 x 18	12	2	4	6 to 12		
115	30 x 30 x 30	24	2	4	6 to 24		
*150	24 x 48 x 30	24	2	4	6 to 24		
*215	36 x 36 x 42	36	2	4	6 to 36		
*265	36 x 72 x 24	18	2	4	6 to 20		
*400	36 x 72 x 36	30	2	4	6 to 30		
*540	36 x 72 x 48	42	2	4	6 to 42		
*670	36 x 72 x 60	54	2	4	6 to 54		

^{*} Available only in HDPE

NOTE: Custom sized tanks available upon request. Please contact IPEX for details.

NOTE: For vehicular traffic applications, IPEX strongly recommends that tanks are installed below grade with access to the tank vault via DOT approved manhole covers.

TANK SPECIFICATIONS

MATERIAL
Polypropylene w/no re-inforcement
Polyethylene w/no re-inforcement
Polypropylene w/FRP Wrap (15 gal. & >)
Polyethylene w/FRP Wrap (15 gal. & >)
TANK COVERS
NON-LOAD BEARING Standard Bolted Domed (not available in PP) HD Bolted Flat
LOAD BEARING 1/8" Smooth Finish Carbon Steel Pedestrain Traffic Cover 1/4" Diamond Finish Carbon Steel Pedestrain Traffic Cover
EXTENSION OPTIONS Non-Adjustable Extension™ Variable Extension™
TANK EXTENSION Extension Height" (measured from top of standard tank)
ACCESS PORTS 8" Threaded Access Port 16" Threaded Access Port 22" Threaded Access Port
PIPE CONNECTIONS Inlet/Outlet/Vent
Plain End
ACCESSORIES
Inlet Flow Distributor High/Low Level Alarm Top Mount
☐ Side Mount Limestone Chips, Qty of bags



Maintenance

The size of the neutralization tank is a function of the number of sinks and drains that are discharged into the system. According to ASPE, tanks are sized to provide a minimum "dwell time" of 2 1/2 to 3 hours. Based on this dwell time, ASPE has developed a sizing table which is summarized and can be used as a guide in selecting the proper size tank. Tanks should not be sized based on the number of sinks or drains alone. Certain types of waste may require particular needs and may not fall within the standard sink to tank ratio. Other factors that can affect the tank size are not limited to, but inclusive of: the amount of flow through the system, the type of chemicals and the size of the system piping. A qualified engineer should make the final determination of the tank size.

Maintenance

The limestone chips supplied by IPEX are 1" to 3" in diameter and have a calcium carbonate content certified to be in excess of 90%. Water should always be added to the tank to help facilitate dilution. Limestone replacement should be performed at regular intervals. Typically, once every one to three years is sufficient, however, these intervals can be increased or decreased based upon application needs and performance. Factors affecting limestone replacement are waste flow rates, pH levels, and operating temperatures.

Note: There are many variables that affect neutralization and dilution of chemicals discharged through a system. Professional assistance should be employed in analyzing the effluent and the necessary maintenance service frequency.

Tank Size and Limestone Loading Chart

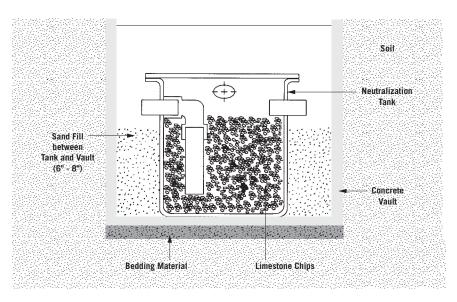
Number of sinks	Tank size in gallons	Limestone Loading for Neutralization (lbs)
2	5	50
4	15	125
8	30	250
16	55	500
30	100	1000
40	150	1500
60	200	2000
75	275	2500
110	360	3500
150	500	5250
215	700	8000
275	1000	10000
315	1250	12000
500	2000	18000



Installation

Neutratank Installation and Application Advice

- Tanks must be placed on a flat, solid surface allowing uniform, full support to the tank bottom. Such surfaces may be basement floors, concrete pads or compact, stone-free sand beds.
- 2. When installed below ground, tanks should be placed in a concrete vault. Tanks should never be buried directly in the ground unless they are wrapped in Fiberglass. IPEX can supply fiberglass wrapped tanks upon request.
- 3. The tank itself must not be used to support manhole covers, traffic of any kind or heavy equipment.
- 4. Do not support the tank by inlet, outlet, vent or any connecting piping.
- 5. Do not place any weight on tank fittings or connecting piping.
- 6. Tanks must NOT be subjected to pressure or vacuum including hydro-testing.
- 7. Depending upon effluent content, HDPE tanks may be used at temperatures up to 140°F. Polypropylene tanks may be used at temperatures up to 212°F.
- 8. Where possible, fill the tank with water prior to introducing the limestone and media.
- 9. Tank insulation may be considered for outdoor installation in cold environments.



Tanks for Direct Burial

When concrete vaults are not possible or desirable, IPEX can manufacture tanks that are wrapped with fiberglass, eliminating the need for a concrete vault. Cylindrical and rectangular tanks larger than 5-gallon sizes can be fiberglass wrapped for direct burial applications.



About IPEX

About the IPEX Group of Companies

As leading suppliers of thermoplastic piping systems, the IPEX Group of Companies provides our customers with some of the world's largest and most comprehensive product lines. All IPEX products are backed by more than 50 years of experience. With state-of-the-art manufacturing facilities and distribution centers across North America, we have established a reputation for product innovation, quality, enduser focus and performance.

Markets served by IPEX group products are:

- Electrical systems
- Telecommunications and utility piping systems
- PVC, CPVC, PP, ABS, PEX, FR-PVDF and PE pipe and fittings (1/4" to 48")
- Industrial process piping systems
- · Municipal pressure and gravity piping systems
- · Plumbing and mechanical piping systems
- PE Electrofusion systems for gas and water
- · Industrial, plumbing and electrical cements
- · Irrigation systems

Products manufactured by IPEX Inc and distributed by IPEX USA LLC. Encase[™], Enfield[™], Floway[™], Labline[®], Neutrasystem2[™], Neutratank[®], and Plenumline[™] are trademarks of IPEX Branding Inc.

This literature is published in good faith and is believed to be reliable. However, it does not represent and/or warrant in any manner the information and suggestions contained in this brochure. Data presented is the result of laboratory tests and field experience.

A policy of ongoing product improvement is maintained. This may result in modifications of features and/or specifications without notice.



ipexna.com Toll Free: 800 463-9572